


1116 LIVE BOTTOM

SETTING THE STANDARD IN VERSATILITY AND EFFICIENCY.



ADVANCED MIMBLE TRAILER SYSTEM





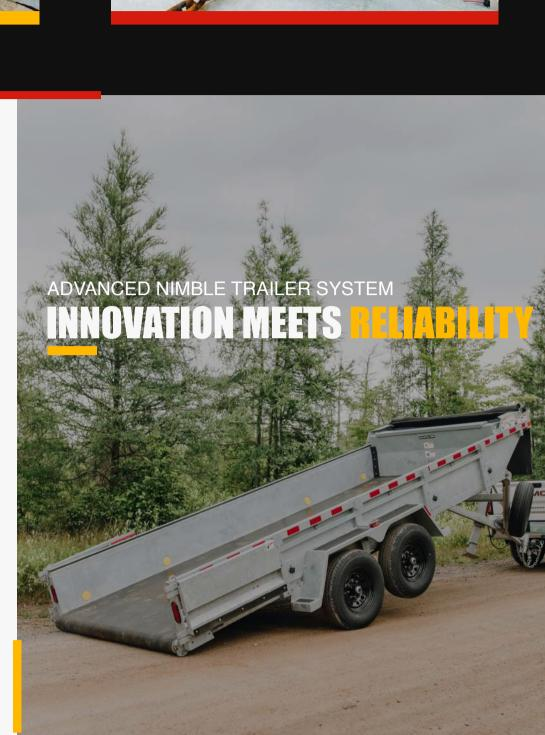


With its walking conveyor belt floor, this trailer simplifies the loading and unloading of materials, saving you time and effort. The unique ability to kneel and tilt adapts to various working situations, ensuring optimal functionality in any environment.

Equipped with a winching headboard capable of pulling up to 7,500 lbs, this trailer eliminates the need for extra equipment, making your job easier. Additionally, the optional side discharge unit, conveniently stored under the trailer, can be easily installed when needed.

control at your fingertips. Experience the unmatched convenience and productivity of the 14/16 Live Bottom trailer model.

With wireless remote control operation, you have complete





SPECIFICATIONS

- **EMPTY WEIGHT: 4,640 LB**
- LOAD CAPACITY: 11,460 LB

GAWR: 14,000 LB

BED DIMENSIONS: 6' - 8 1/2" WIDE 16' - 4"

LONG LOAD ANGLE: 17 DEGREES ON BED

engine. Hydraulic chain drive system capable of winching 7,500 lbs from the D ring on the headboard. Wireless remote control for conveyor bottom floor and optional side discharge unit. 10 stake pockets and 8 T slots for load and equipment tie downs

Lockable storage box, spare tire, and built in

tarp cover. Powered by a Honda GX390 gas





Walking conveyor belt floor that assists in the Optional side discharge unit stored under the loading and unloading of materials trailer and easily installed when needed

WHAT MAKES OUR TRAILER DIFFERENT

- working situations
 Winching headboard capable of pulling 7,500 lbs greatly reducing the need for extra equipment

The ability to kneel and tilt to accommodate more

- Wireless remote control operation
- DVANCED LIMBLE & PRINCE STEEL

Side Discharge: Opt for this option to efficiently Billy Goat Leaf Vacuum: Conquer fall cleanup

Explore Your Customization Choices

Enhance your 14/16 Live Bottom trailer with our additional options to suit your specific needs. Tailor your trailer to match

your requirements without compromising quality. Customization is at your fingertips.

tight spaces. to make your job easier during the leafy season.

2' Aluminum Side Kit: Add extra sides and Hot-Dipped Galvanized Finish: Choose this

You can personalize your 14/16 Live Bottom trailer today and discover how these options can

headboard extension for increased capacity and versatility.

manage material flow and loading/unloading in

finish to enhance the durability and longevity of your trailer, ensuring it stands the test of time.


effortlessly with this powerful addition, designed

elevate your hauling experience.



7.500 LB PULLING CAPACITYAttach To D-Ring On Head

Board And Pull Up To 7,500Lbs

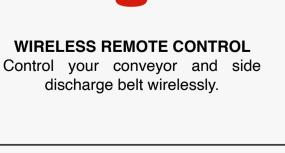


WALKING CONVEYOR

Belt Floor That Assists In The

Loading And Unloading Of Materials

BED DIMENSIONS6' - 8 1/2" Wide 16' - 4" Long



Pockets To Build Up The Sides Of

Your Trailer To Haul Bigger Loads


SPARE TIRE
All Trailers Come With

HONDA GX390 GAS ENGINE

Powered Hydraulic Chain Drive

System For Moving Belt Floor System

An Extra Tire







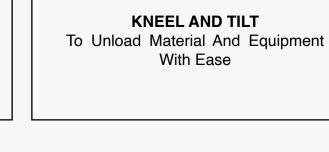


TOOL BOX

The Headboard Comes With A

Lockable Tool Box So You Can

Have Tools On-Hand







(f) | (i) | (b) | (f)



